

Model XO7082-000 Temperature Compensated Crystal Oscillator

Electrical Specifications

Nominal Frequency (F₀): 10.0MHz

Frequency Stability over Temperature: ±15ppm

Aging

Yearly Aging, <±1ppm 10-Yearls Aging, <±4ppm Adjustment Method, External, 0 to 5.0V_{DC} Tuning Range, ±30ppm, nominal Tuning Slope, negative

Output (HCMOS)

Duty Cycle, 50%, ±10% Load, 1 gate or 10pF, maximum

SSB Phase Noise (maximum)

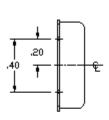
- -90dbc/Hz @ 10Hz offset
- -125dbc/Hz @ 100Hz offset
- -135dbc/Hz @ 1kHz offset
- -145dbc/Hz @ 10kHz offset

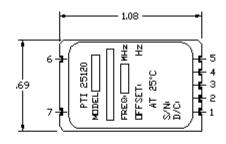
Power Supply

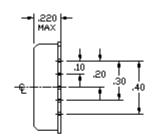
Voltage, $+5.0V_{DC} \pm 5\%$ Current Consumption, 10.0mA, typical

Temperature Range

Operating, 0° C to $+70^{\circ}$ C Storage, -55°C to +85°C



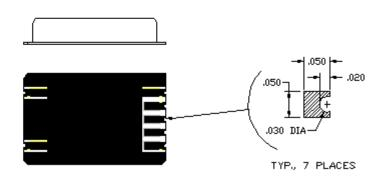




PIN CONNECTIONS:

- 1. CASE GROUND & SUPPLY RETURN

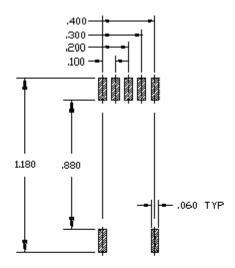
- 2. SUPPLY (+)
 3. RF DUTPUT
 4. DO NOT CONNECT
 5. CONTROL VOLTAGE
- 6. CASE GROUND 7. CASE GROUND





Model XO7082-000 Temperature Compensated Crystal Oscillator

Note: Although the XO7082 family is an SMT device, it is not currently a reflowable assembly compatible device. Therefore, it must be hand assembled to the PCB. A version may be available in the future which will support IR convection reflow assembly techniques.



<u>Suggested Land Pattern</u>

Oscillator is to be soldered to lands by hand with a maximum land temp of 260°C for a maximum of 3 seconds .